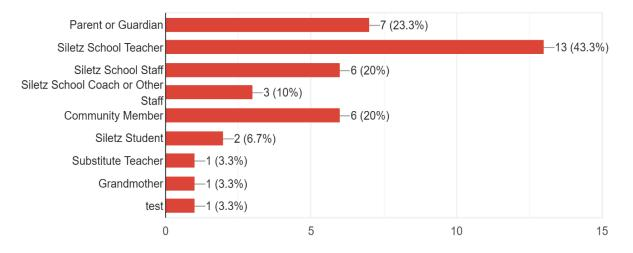
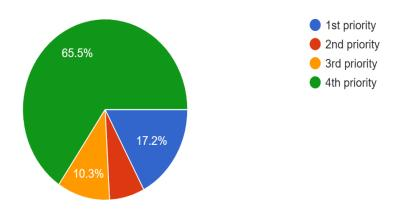
SILETZ VALLEY SCHOOL - SIA GRANT SURVEY

Please check all that apply to you:

30 responses

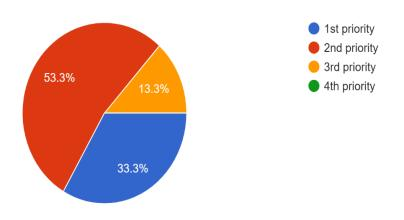


REDUCING CLASS SIZE: Such as using evidence-based criteria to ensure appropriate student-teacher ratios or staff caseloads; this may ...ude increasing the use of instructional assista 29 responses

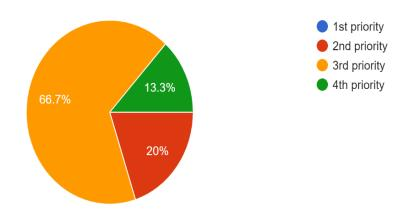


WELL-ROUNDED EDUCATION: Such as using developmentally appropriate and culturally

responsive early literacy practices and programs ...ensed educators with a library media endorsem 30 responses

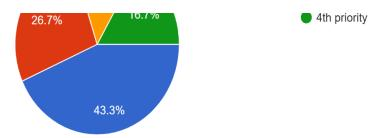


INSTRUCTIONAL TIME: Some examples may include increasing more hours and/or days; sur programs; before or after school programs; and te...e used for assessments administered to stuc 30 responses



HEALTH AND SAFETY: Examples may include focusing on social and emotional learning, trauma-informed practices; and student mental and behavioral health, etc. ^{30 responses}

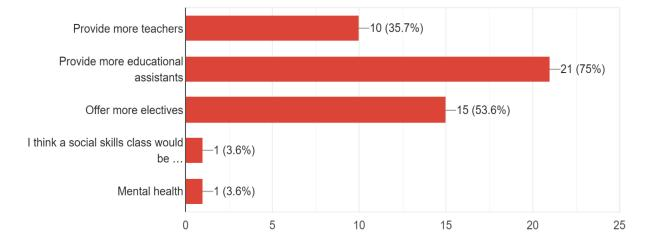




Please add suggestions to improve Reducing Class Size. (Check all that applies or add suggestions)

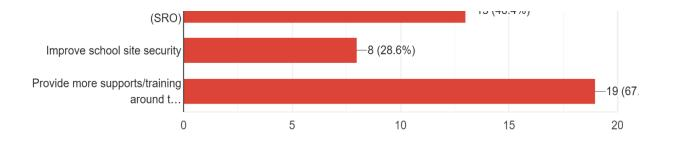


28 responses

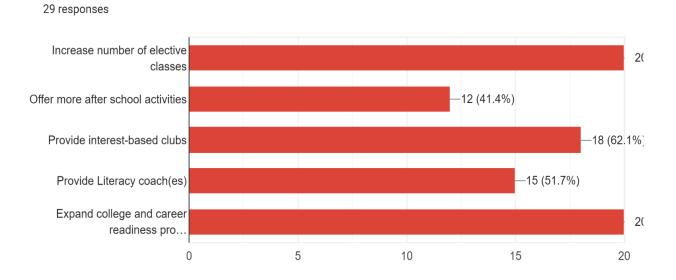


Please add suggestions to improve Health and Safety:





Please add suggestions to improve Well-Rounded Education. (Check all that applies or add suggestions)



Staff and	Parents					
Rank	Choices	1st	2nd	3rd	4th	
3rd	Class Size Reduction	17.2	6.9	10.3	65.5	24.975
1st	Well Rounded Education	33.3	53.3	13.3	0	24.975
4th	Instructional Time	0	20	66.7	13.3	25
2nd	Health and Safety	43.3	26.7	13.3	16.7	25
		23.45	26.725	25.9	23.875	
		23.45	20.725	25.5	25.075	
		23.45	20.725	23.5	23.075	
With Stu	dent Survey's Included	23.43	20.725	23.3	23.075	
With Stu Rank	dent Survey's Included Choices	1st	20.725 2nd	3rd	4th	
	•					24.975
Rank	Choices	1st	2nd	3rd	4th	24.975 23.5
Rank 3rd	Choices Class Size Reduction	1st 16.1	2nd 11.8	3rd 17.2	4th 54.8	
Rank 3rd 1st	Choices Class Size Reduction Well Rounded Education	1st 16.1 37.9	2nd 11.8 41.4	3rd 17.2 14.7	4th 54.8 0	23.5
Rank 3rd 1st 4th	Choices Class Size Reduction Well Rounded Education Instructional Time	1st 16.1 37.9 9.5	2nd 11.8 41.4 21.1	3rd 17.2 14.7 52.6	4th 54.8 0 16.8	23.5 25

ants.

With Studend Survey's & Community Included (Dr. Seuss night)

Rank	Choices	1st	2nd	3rd	4th	
3rd	Class Size Reduction	20.8	16.7	15	47.5	25
1st	Well Rounded Education	45.5	36.4	13.2	4.9	25
4th	Instructional Time	14.8	23.8	45.9	15.6	25.025
2nd	Health and Safety	48.4	26.2	13.9	11.5	25
		32.375	25.775	22	19.875	

ient.

mmer Jents.

) (71.4%)

0 (69%)

)

0 (69%)

1 & 2 choice

24.1 86.6 20 70

1 & 2 choice

27.9 79.3 20 76.8

1 & 2 choice

- 37.5 81.9 20
 - 74.6