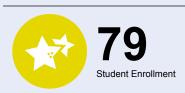
Oregon achieves . . . together!

OREGON AT-A-GLANCE SCHOOL PROFILE Siletz Valley Early College Academy


PRINCIPAL: Samuel Tupou | GRADES: 9-12 | 245 James Frank Ave NW, Siletz 97380 | 541-444-1100



Students We Serve



DEMOGRAPHICS





with

Disabilities



Languages Spoken

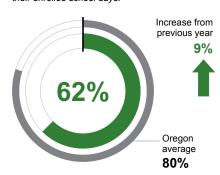
24% Students

Required Vaccinations

Free/ Reduced Price Lunch

REGULAR ATTENDERS

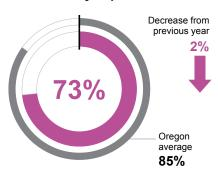
Students who attended more than 90% of their enrolled school days.



Academic Progress

ON-TRACK TO GRADUATE

Students earning one-quarter of graduation credits in their 9th grade year.



Academic Success

School Environment

Median size of classes in core subjects.

Decrease from

Oregon

average

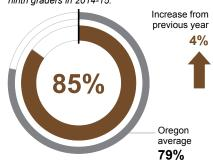
25

previous year

CLASS SIZE

ON-TIME GRADUATION

Students earning a diploma within four years. Cohort includes students who were first-time ninth graders in 2014-15.

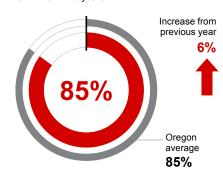


School Goals

*Information was not submitted for this section.

FIVE-YEAR COMPLETION

Students earning a high school diploma or GED within five years.

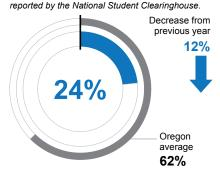


State Goals

The Oregon Department of Education is partnering with school districts and local communities to ensure a 90% ontime, four year graduation rate by 2025. To progress toward this goal, the state will prioritize efforts to improve attendance, provide a well-rounded education, invest in implementing culturally responsive practices, and promote continuous improvement to close opportunity and achievement gaps for historically and currently underserved students.

COLLEGE GOING

Students enrolling in a two or four year college within one year of completing high school, as



Safe & Welcoming Environment

*Information was not submitted for this section.

^{*&}lt;10 students or data unavailable

OREGON AT-A-GLANCE SCHOOL PROFILE CONTINUED

Siletz Valley Early College Academy

PRINCIPAL: Samuel Tupou | GRADES: 9-12 | 245 James Frank Ave NW, Siletz 97380 | 541-444-1100

2018-19

Our Staff (rounded FTE)



Teachers



Educational assistants



Counselors



Average teacher turnover rate

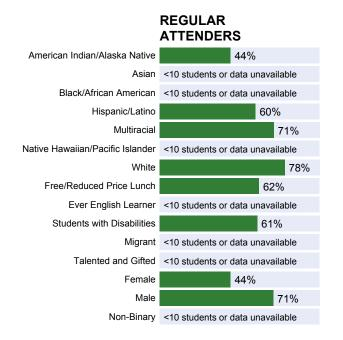


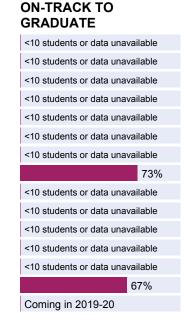
% of licensed teachers with more than 3 years of experience

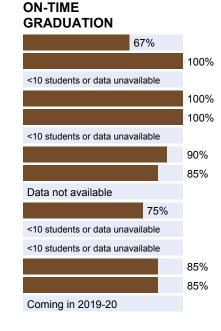


Same principal in the last 3 years

Outcomes







About Our School

ADVANCED COURSEWORK

*Information was not submitted for this section.

CAREER & TECHNICAL EDUCATION

*Information was not submitted for this section.

EXTRACURRICULAR ACTIVITIES

*Information was not submitted for this section.

PARENT & COMMUNITY ENGAGEMENT

*Information was not submitted for this section.